

#### Transurban Holdings Limited

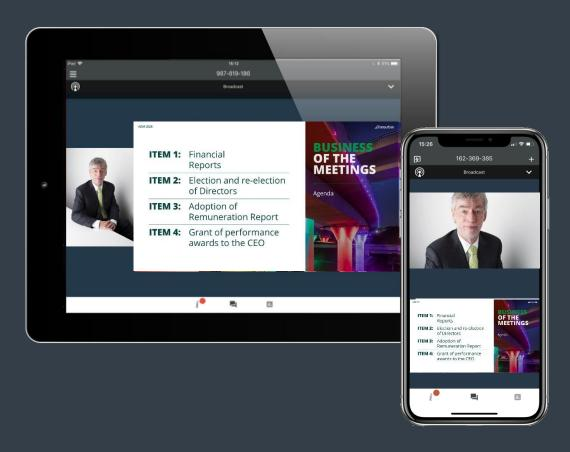
Transurban International Limited

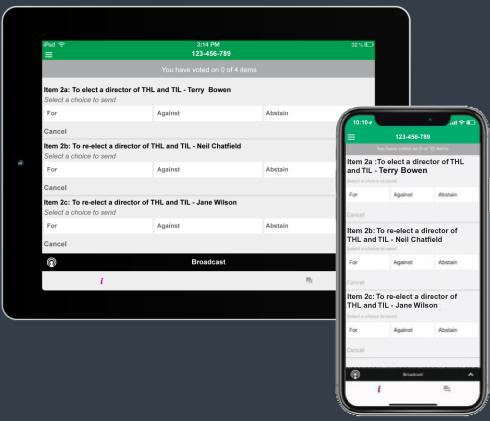
Transurban Holding Trust



### **ASSISTANCE**

If you require assistance during the meeting, call +61 3 9415 4024







#### TRANSURBAN GROUP BOARD



Chair and Independent
Non-executive Director



Scott Charlton

Director and
Chief Executive Officer



Mark Birrell
Independent
Non-executive Director



Terry Bowen
Independent
Non-executive Director



Neil Chatfield
Independent
Non-executive Director



Sam Mostyn
Independent
Non-executive Director



Independent
Non-executive Director



Peter Scott
Independent
Non-executive Director



Jane Wilson
Independent
Non-executive Director



Fiona Last
Company Secretary

## ELECTION AND RE-ELECTION OF DIRECTORS



Terry Bowen

Neil Chatfield

Jane Wilson



## CHRISTINE O'REILLY

Independent Non-executive Director

## NEW NON-EXECUTIVE DIRECTORS




Tim Reed



Robert Whitfield





#### MANAGING THROUGH CRISIS

Continuing operations during the COVID-19 pandemic

#### OUR RESPONSE TO COVID-19

Supporting customers, community and employees






## FINANCIAL RESULTS FY20







#### FY20 DISTRIBUTION





## REMUNERATION OUTCOMES REVIEW





#### ECONOMIC STIMULUS THROUGH INFRASTRUCTURE



#### WEST GATE TUNNEL PROJECT

#### GOOD HEALTH AND WELL-BEING **5** GENDER EQUALITY AFFORDABLE AND CLEAN ENERGY 8 DECENT WORK AND ECONOMIC GROWTH 9 INDUSTRY, INNOVATION AND INFRASTRUCTURE 17 PARTNERSHIPS FOR THE GOALS SUSTAINABLE CITIES AND COMMUNITIES RESPONSIBLE CONSUMPTION 13 CLIMATE ACTION AND PRODUCTION

#### GLOBAL LEADER IN SUSTAINABILITY




## EXTENDED PARTNERSHIP WITH NEURA

#### CORPORATE REPORT AND SUSTAINABILITY SUPPLEMENT



#### EXECUTIVE LEADERSHIP APPOINTMENTS



Hugh Wehby



Simon Moorfield



#### EXECUTIVE LEADERSHIP DEPARTURE

Adam Watson









#### PROJECTS COMPLETED IN FY20





#### WESTCONNEX M8



#### **NORTHCONNEX**





#### GROWING CUSTOMER BASE



#### MORE THAN MOTORWAYS







#### LIGHTING UP NORTHCONNEX

#### \$19 BILLION PROJECT PIPELINE<sup>1</sup>

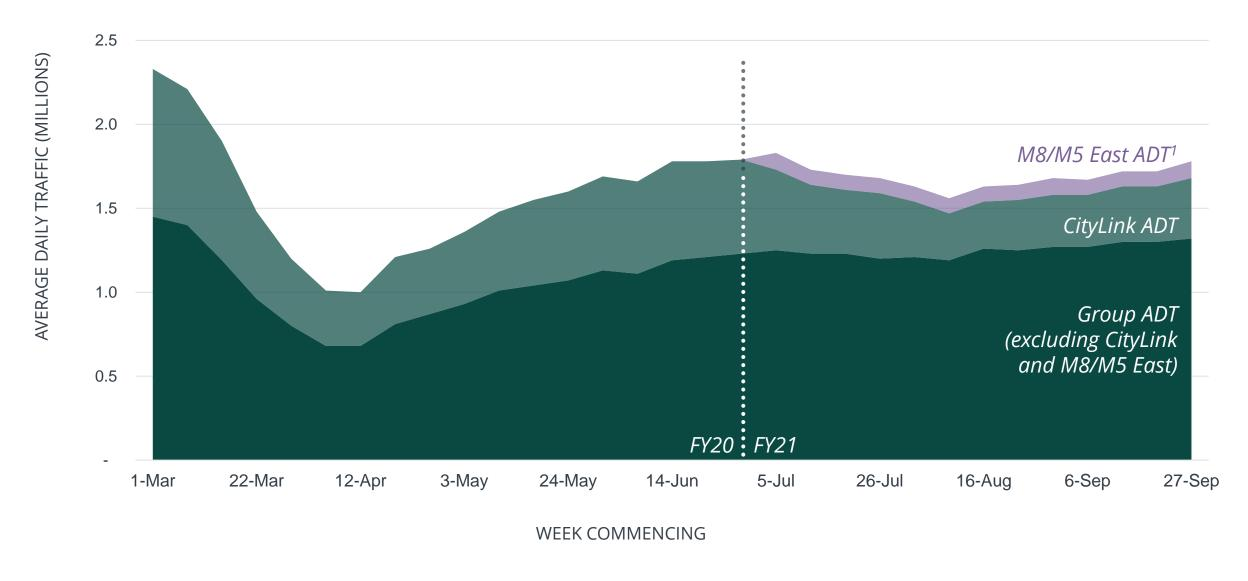
├── FY20 ──	——— FY21 ——	FY22	FY23	FY24	+ FY25>
			Rozelle Interch	nange (WCX Stage 3B) (	Concession expires 2060
			495 Express Lane	es Northern Extension	Concession expires 2087
M4-M5 Link (WCX Stage 3A)					Concession expires 2060
Fredericksburg Extension O					Concession expires 2087
		West G	ate Tunnel <sup>2</sup>		Concession expires 2045
	O NorthConr	iex			Concession expires 2048
M8 and M5 East (WCX Stage 2)					Concession expires 2060
○ 395 Expre	ess Lanes				Concession expires 2087
O Logan Enhance	ment Project				Concession expires 2051
O New M4 tunnels (WCX Stage 1B)					Concession expires 2060

<sup>1.</sup> Additionally, Transurban is developing the Capital Beltway Accord Project in partnership with the Virginia Government. This project, announced in November 2019 will extend the 495 Express Lanes north by 4.2km





#### **IMPACT OF COVID-19 ON TRAFFIC**



<sup>1.</sup> M8/M5 East opened/commenced tolling on 5 July 2020.



#### INTRODUCING THE MOBILITY TRENDS REPORT

4,500 people surveyed

From Sydney, Melbourne and Brisbane in Australia; Greater Washington DC Area, USA; and Montreal, Canada

# INFRASTRUCTURE PROJECTS STIMULATING THE ECONOMY

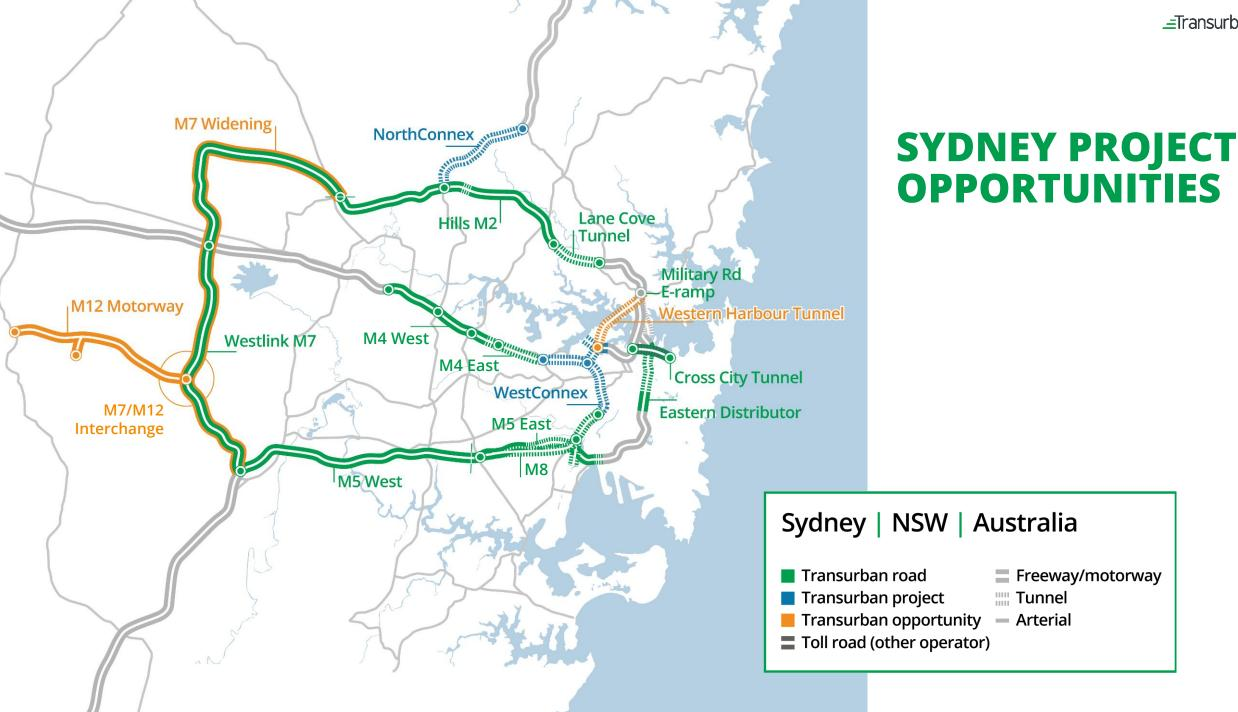




#### WEST GATE TUNNEL PROJECT



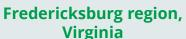
# WEST GATE TUNNEL LAUNCHING GANTRY



#### Maryland Express Lanes (Phase 1) Intercounty Connector B-W Parkway **Dulles Greenway** 495 Express Lanes Capital Beltway Northern Extension John Hanson Accord Highway Dulles Toll Road Maryland Express Lanes I-95/I-495 (Subsequent phases) VIRGINIA Pennsylvania 495 Express Lanes I-66 Express Lanes 395 Express Lanes (scheduled Nov 2022) 495 Express Lanes Southern Extension 95 Express Lanes MARYLAND Richmond Highway To Fredericksburg

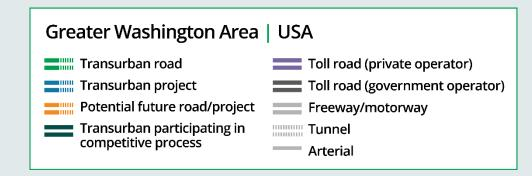
#### NORTH AMERICA OPPORTUNITIES







Hamptons Road region, Virginia





## A COMMUNITY DAY FIRST

### CUSTOMER & CONTRACTOR SAFETY—KEY STATS

Best-ever results recorded

Road Injury Crash Index across all assets

3.70 injury crashes per 100 million vehicle kms travelled

Below annual target of 4.25

Contractor recordable injury frequency rate of

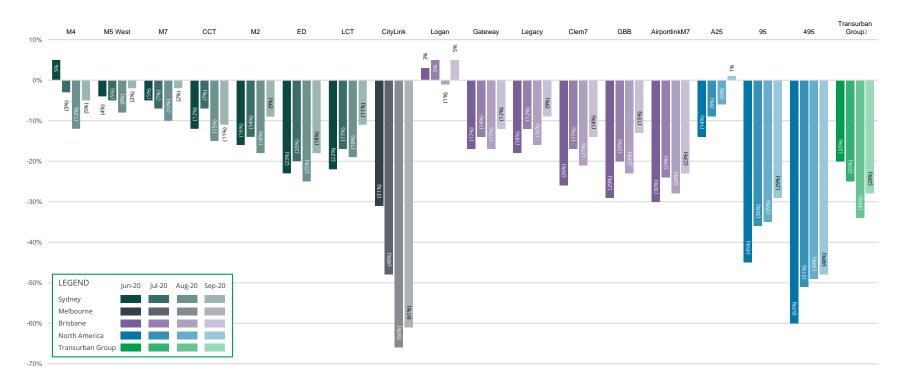
3.60 per million work hours



#### TECHNOLOGY TRENDS CREATE NEW MOBILITY OPTIONS



#### **MONTHLY TRAFFIC PERFORMANCE BY ASSET<sup>1</sup>**



- 1. Average daily traffic (ADT) % change is to prior corresponding period in 2019.
- 2. Excludes M8/M5 East which opened/commenced tolling on 5 July 2020.