

# ASX release

2 May 2023

## Presentation to Macquarie Australia Conference

Transurban provides the attached presentation which will be presented at the Macquarie Australia Conference today.

## **Investor enquiries**

Hannah Higgins Head of Investor Relations +61 419 246 502

## **Media enquiries**

James Richards Corporate Media Manager +61 459 812 770

This announcement is authorised by Transurban CEO, Scott Charlton.

Classification Public

#### Transurban Group

Transurban International Limited ABN 90 121 746 825

Transurban Holdings Limited ABN 86 098 143 429

Transurban Holding Trust ABN 30 169 362 255 ARSN 098 807 419

corporate@transurban.com www.transurban.com Level 31 Tower Five, Collins Square 727 Collins Street Docklands Victoria 3008 Australia Telephone +613 8656 8900 Facsimile +613 8656 8585



## Disclaimer and basis of preparation

This publication is prepared by Transurban Holdings Limited (ACN 098 143 429), Transurban International Limited (ACN 121 746 825) and Transurban Infrastructure Management Limited (ACN 098 147 678; AFSL 246 585) as the responsible entity of Transurban Holding Trust (ARSN 098 807 419) (together referred to as "Transurban Group" or "Group").

To the maximum extent permitted by law, none of Transurban, nor its related bodies corporate or affiliates, and none of their respective Directors, officers, employees or agents or any other person: (1) accept any responsibility or liability including, without limitation, any liability arising from fault or negligence for any loss arising from this publication or reliance on anything contained in or omitted from it or otherwise arising in connection with this publication; (2) make any representation or warranty, express or implied, as to the currency, accuracy, reliability, or completeness of the information in this publication or that this publication contains all material information about Transurban, or the likelihood of fulfilment of any forward-looking statements or any event or results expressed or implied in any forward-looking statement; or (3) have any obligation to correct or update the content of this publication.

The information in this publication is of a general nature and does not take into account individual objectives, financial situations or particular needs and is not intended as investment or financial advice and must not be relied upon as such.

Any person intending to deal in Transurban securities is recommended to obtain professional advice.

This publication contains certain forward-looking statements. The words "continue", "expect", "forecast", "potential", "estimated", "projected", "likely", "anticipate" and other similar expressions are intended to identify forward-looking statements. Indications of, and guidance on, future earnings, financial position, costs, distributions, capex requirements and performance and interest rate and CPI sensitivity are also forward-looking statements as are statements greating plans, strategies and objectives of management and internal management estimates and assessments of traffic expectations and market outlook. These statements discuss future expectations concerning the results of asset and/or financial conditions or provide other forward-looking information. The forward-looking statements are based on the information available as at the date of this publication and/or the date of Transurban's planning processes or scenario analysis processes. Such forward-looking statements are not guarantees of future performance and involve known and unknown risks, uncertainties and other factors, many of which are beyond the control of Transurban, its related bodies corporate, its affiliates, and their respective Directors, officers, employees, agents and advisors, that may cause actual results to differ materially from these statements. There can be no assurance that actual outcomes will not differ materially from these statements. The error of the publication is not intended to provide guidance in relation to the future performance of Transurban.

There are usually differences between forecast and actual results because events and actual circumstances frequently do not occur as forecast and their differences may be material. There can be no assurance that potential opportunities will eventuate on the timetable outlined or at all, or that Transurban will be able to participate in them. Transurban in the projects or acquisitions will be subject to, among other things, applicable government processes and the receipt of relevant regulatory approvals. Investors should not place undue reliance on forward-looking statements, particularly in light of the current economic and geopolitical climates.

The views expressed in this publication may contain information derived from publicly available sources that have not been independently verified.

Ratings, scores and benchmark memberships and participation, such as those set out in this publication, may not reflect the potential impact of all risks related to environmental, social and governance ("ESG") activity, sustainability performance, our structure, the market and other factors that may affect Transurban's performance and the value of Transurban securities. They should be evaluated independently and should not be considered a recommendation to buy, sell or hold securities. Ratings, scores and benchmark memberships and participation may be revised, suspended or withdrawn at any time.

#### **NO OFFER**

These materials do not constitute an offer to sell, or a solicitation of an offer to buy, any securities for sale in the United States of America or in any other jurisdiction. Securities may not be offered or sold in the United States unless registered under the U.S. Securities Act of 1933, as amended (the "U.S. Securities Act."), or offered and sold in a transaction exempt from, or not subject to, the registration requirements of the U.S. Securities Act.

#### **BASIS OF PREPARATION**

This document includes the presentation of results on a statutory as well as non-statutory basis. The non-statutory basis includes Proportional Results and Free Cash. Numbers in this publication are prepared on a proportional basis unless specifically referred to as statutory. All financial results are presented in AUD unless otherwise stated. Data used for calculating percentage movements has been based on whole actual numbers. Percentage changes are based on prior comparative period unless otherwise stated. Financial years are designated by FY and half years are designated by HY with all other references to calendar years. Refer to the Supplementary Information for an explanation of terms used throughout the publication.



# FY23 distribution guidance upgrade

FY23 distribution guidance upgraded to 58 cps representing approximately 41% growth on FY22 and 1 cps above prior guidance of 57 cps<sup>1,2</sup>

As previously announced, FY23 distribution guidance includes approximately 2-3 cps of Capital Releases $^2$ 

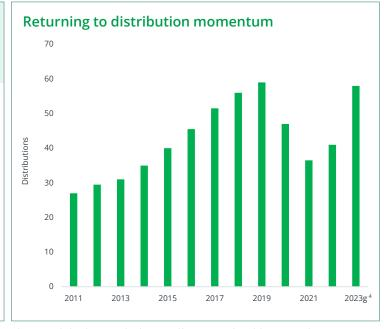
## Increased certainty supports upgrade to distribution

The upgrade to the FY23 distribution guidance is supported by:

- · Continued confidence in traffic momentum; and
- Better than expected outcomes on financing costs, which more than offset higher investment in strategic development

#### Continued momentum

- Underlying performance supported by positive macro fundamentals<sup>3</sup>
  - accelerated net migration
  - embedded inflation benefits
- Normalised cost growth following period of volume uplift and investment in the business



<sup>1.</sup> Distribution guidance is subject to traffic performance and macroeconomic factors as well as timing of distributions from non-100% owned assets, with distributions to be determined by respective board discretion at the time. FY23 distribution guidance of 58 cps includes 26.5 cps of distribution for the six months ended 31 December 2022.

<sup>4.</sup> FY23 guidance.

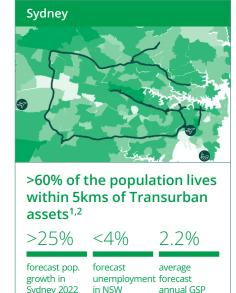


<sup>2.</sup> Refer to the ASX announcement dated 7 February 2023 titled Transurban 1H23 results and upgraded distribution guidance' and the 1H23 results investor presentation.

<sup>3.</sup> Deloitte Access Economics (DAE) Business Outlook, Mar23 release.

## Urban assets supported by macro trends

Unemployment remains low with population growth forecast in each market



through FY243



## >20% of the population lives within 5kms of Transurban assets1,2

2.0%

forecast pop. growth in Melbourne 2022 to 2042<sup>2</sup>

forecast unemployment forecast in VIC through FY243

average annual GSP growth to FY27<sup>3</sup>

assets<sup>1,2</sup> forecast pop. forecast average unemployment forecast growth in Brisbane 2022 in OLD annual GSP to 2042<sup>2</sup> through FY243 growth to

FY27<sup>3</sup>

>45% of the population lives

within 5kms of Transurban



## >20% of the population lives within 5kms of Transurban assets4

forecast pop. growth in GWA 2020 to 20404

forecast unemployment forecast in GWA through FY245

average annual GSP growth to FY276

2. Deloitte Access Economics (DAE) Land Use Forecasts, Sep22 release.

growth to

FY27<sup>3</sup>

3. Deloitte Access Economics (DAE) Business Outlook, Mar23 release.

Brisbane

- Oxford Economics in March 2023 O3 2023 O2 2024.
- 6. Oxford Economics in March 2023 Q3 2021 Q3 2026.

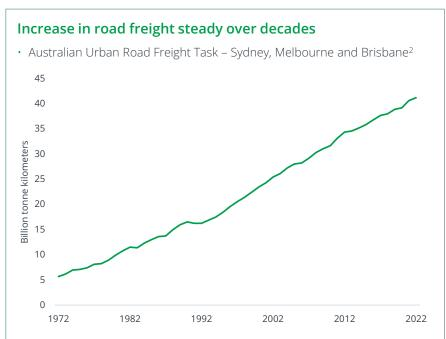
to 20422

<sup>1. 2022</sup> population calculated by SA2, extending to GCCSA boundary (ASGS 2016). Darker shading represents higher population.

<sup>4.</sup> PSG (Pritchett Steinbeck Group, Inc.) in Jan 2023.

# Portfolio insights: freight strong and stable

## Multiple reasons for travel · Resilient freight and orbital travel has provided relative traffic stability and growth over recent years, with airport and CBD traffic now recovering well • 3Q23 traffic showed uplift across all trip categories 30.0% 25.0% 20.0% ADT vs FY201 15.0% 10.0% 5.0% 0.0% ■ |ul - Dec 2022 -5.0% ■ Jan - Mar 2023 -10.0% CBD Freight Airport Orbital % of FY23 YTD revenue

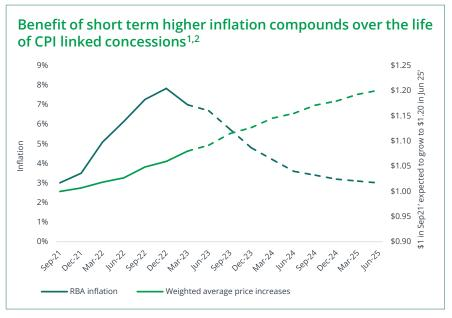


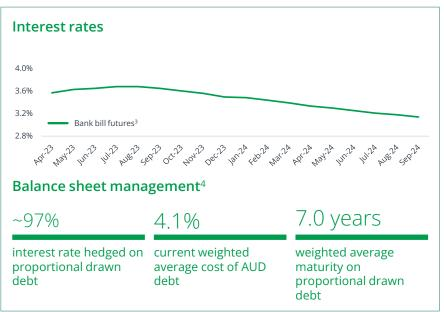
<sup>1.</sup> Travel corridor split based on Transurban internal analysis. ADT and toll revenue based on the period 1 July to 14 March 2020 for Australian assets. Period has removed the final two weeks of March 2020 as these were materially impacted by COVID-19 restrictions.

<sup>2.</sup> BITRE Estimates.



# Well positioned for current inflation and interest rate environment





- 1. A weighting based on FY22 proportional toll revenue has been utilised to aggregate the price escalation for the respective asset. Price escalation has been based on actual CPI and RBA inflation forecast.
- 2. RBA inflation forecast is up to June 2025 (3.0%).
- 3. Bloomberg bank bill futures.

<sup>4.</sup> Proportional values presented. Debt is shown in the financial year in which it matures. Excludes letter of credit facilities, undrawn facilities and debt amortisation payments. Balance as at April 2023. Movement from 1H23 as a result of exposure to floating rate debt and April EMTN settlement.



# Opportunity and delivery pipeline

Transurban's portfolio is expanding in key markets with the opportunity pipeline to support long term growth



REGION	PROJECTS IN DELIVERY AND POTENTIAL OPPORTUNITIES <sup>1</sup>	EXPECTED DELIVERY <sup>3</sup>	<b>NEXT 5 YEARS</b>	5+ YEARS
Sydney	Rozelle Interchange	2024		
	M7-M12 widening and integration	2026		
	Western Harbour Tunnel and Sydney Harbour Tunnel potential monetisation			<b>Ø</b>
	M6 potential monetisation			<b>Ø</b>
	Beaches Link potential monetisation			<b>Ø</b>
Melbourne	West Gate Tunnel Project	2025		
	EastLink potential sale		Ø	
	North East Link potential monetisation			<b>Ø</b>
Brisbane	Gateway Motorway widening		Ø	
	Logan Motorway widening		Ø	
	Broader road enhancements including in relation to Brisbane 2032 <sup>2</sup>			0
North America	Fredericksburg Extension	2023		
	495 Northern Extension	2025		
	95 Express Lanes segments conversion to bi-directional lanes		Ø	
	Capital Beltway Accord		Ø	
	Express Lanes enhancements and/or extensions		0	
	Future traditional toll road and Express Lanes acquisition opportunities		0	<b>Ø</b>
	Future opportunities in Quebec		0	



1. No assurance can be given that these potential opportunities will eventuate on the timetable outlined or at all, or that Transurban will be able to participate in them. Transurban's ability to participate in any future projects or acquisitions
will be subject to, among other things, applicable sales processes, applicable government processes and the receipt of relevant regulatory approvals.

<sup>2.</sup> Transurban is not a sponsor of the Olympic Games, any Olympic Committees or teams.

<sup>3.</sup> On a calendar year basis.

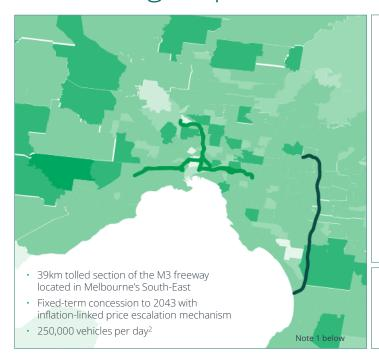
## Transurban major project landscape



<sup>1.</sup> West Gate Tunnel settlement (reached in December 2021) of \$1.7billion additional cost to Transurban included in the original committed capital assessment while retaining the same spend profile thereafter.



# Potential acquisition of EastLink: focus on delivering benefits to broad group of stakeholders



#### Customers

## Positive customer experience

- Streamlined customer contact points
- Linkt is Transurban's highly rated customer support program with consistent investment in technology platforms providing transparency and solutions

### Community

# Investing in initiatives which support local communities

- Established programs in driver education and road safety research
- Sponsorship of community organisations and dedicated local grants programs

#### **Investors**

## Balancing growth and distributions

- Existing asset with established traffic represents minimal investment risk
- Relatively low capital requirements outside of acquisition opportunity, weighted to lower risk asset enhancement projects

#### Government

## Improved outcomes for broader network

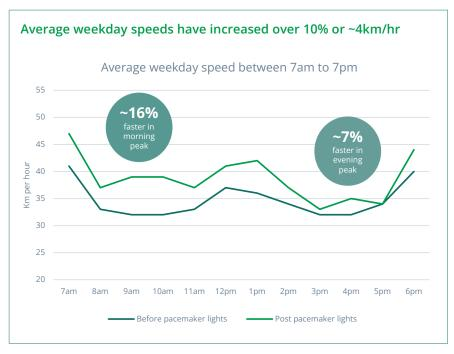
- History of working with government on broader network initiatives
  - Upgrade of the Monash freeway as part of the WGT project
- Long term bi-partisan partnerships have delivered more than 18 major projects across four markets

## Update on potential sale of majority interest in Horizon Roads Pty Ltd, owner of ConnectEast

- · Public inquiry process Transurban has sought clearance from the ACCC through the informal process
- Offer stage anticipated to commence mid 2023
- 1. 2022 population calculated by SA2, extending to GCCSA boundary (ASGS 2016). Darker shading represents higher population.
- 2. ConnectEast opening statement to Senate inquiry on operation of existing and proposed toll roads—3 August 2017.



# Innovation supporting incremental improvement in Melbourne<sup>1</sup>



## Positive signs of adding incremental capacity

- Over 12% more motorists using the Burnley Tunnel are travelling above 40km per hour during weekdays even as traffic volumes increase
- ~12% improvement in average weekday speeds during the interpeak period of around 10am to 4pm provides positive signs of utilising incremental capacity
- Improving speeds to above 40km/hr and reducing congestion lowers the risk of serious injury crashes<sup>2</sup>
- West Gate Freeway to Burnley Tunnel is one of the busiest stretches of road in the country with 20+ million vehicles travelling through the tunnel in 2022 alone



- 1. Compares Burnley Tunnel weekday performance during the six weeks prior to the 13 March 2023 to the six weeks ending 22 April 2023.
- 2. Transurban Insights Hub.



## Improving the customer experience

## What we heard

## Reliability of travel time<sup>1</sup>

~67%

~87%

wanted to be notified about incidents occurring on Transurban's roads

considered 'time delay' as the most useful information on the Linkt App

## How we're acting on these areas



Implemented a notification feature on the Linkt App in 2022 providing live traffic and roadwork conditions to customers

## What we're seeing

~138,000

Linkt App customers have enabled road notifications since going live in early 2022 ~428,000

road notifications issued on average per month over the last 12 months

### Reducing pain points

~45%

of overall non-arranged travel (without a pass or account) occur with customers who have no prior account with Transurban and may lead to avoidable toll invoices or charges

## Introduced an improved travel selector on Linkt website in Victoria

Guides customers through a list of travel options best reflecting a customer's journey, making it easier to pay for the right travel and avoid additional charges

## ~87%

improvement in NPS from customers paying for recent travel<sup>2</sup>

## ~6,000

fewer toll invoices issued resulting from improved product selector experience<sup>2</sup>

### Ways to reduce fuel costs

~63%

of people surveyed considered fuel as a top-five cost of living concern in late 20223

## Opportunities for cumulative fuel discounts

offered through the Linkt Customer Rewards program with the potential to save from 4 cents per litre to up to 18 cents per litre

## Advocating for eco-driving initiatives

by helping customers understand how they can reduce fuel and GHG emissions using eco-driving techniques

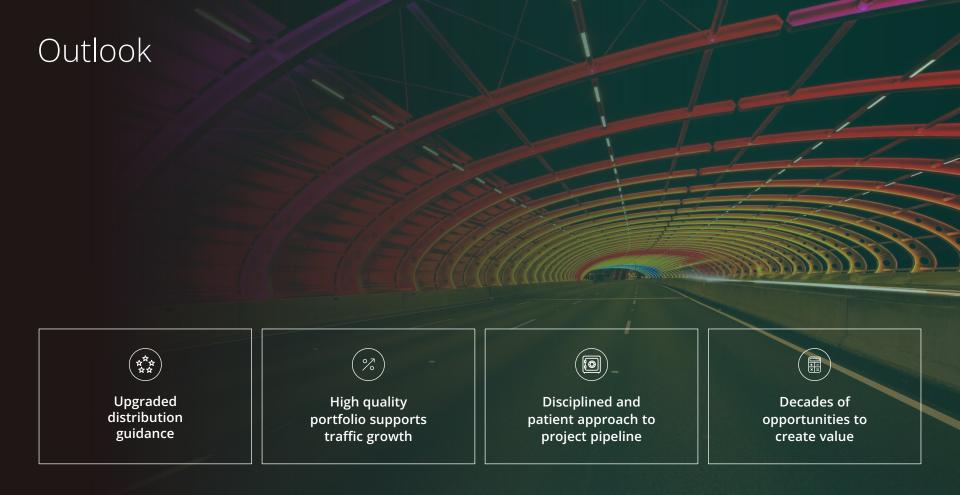
## Over \$5M

in fuel savings for customers since 2019 ~5.5%

reduction in fuel and GHG emissions from an eco-driving trial4

- 1. Customer survey conducted in March 2020.

- 3. Transurban's Urban Mobility Trends Report, August 2022
- 2. Over the period from October 2022 to February 2023. Transurban Industry Report Eco-Driving Trial February 2022.





# Glossary

TERM	DEFINITION
95	95 Express Lanes
395	395 Express Lanes
495	495 Express Lanes
1H/2H	First or second half of a financial year (unless specified otherwise)
A25	A25 toll road
ADT	Average Daily Traffic. ADT is calculated by dividing the total number of trips on each asset (transactions on CityLink) by the number of days in the period. For new assets, the count of days begins at the commencement of tolling
ASX	Australian Securities Exchange
AUD	Australian Dollars
AWE	Average Weekly Earnings
CAPITAL RELEASES	Capital Releases refer to the injection of debt into Transurban assets, thereby releasing equity
ССТ	Cross City Tunnel
COVID-19	Coronavirus disease 2019
CPI	Consumer Price Index. Refers to Australian CPI unless otherwise stated
D&A	Depreciation and Amortisation
EBITDA	Earnings Before Interest, Tax, Depreciation and Amortisation
ED	Eastern Distributor
EMTN	Euro Medium Term Note
ESG	Environmental, Social and Governance

	DEFINITION
TERM	DEFINITION
FREDEX	95 Express Lanes Fredericksburg Extension project
FREE CASH/FCF	Free Cash is the primary measure used to assess the cash performance of the Group
FX	Foreign Exchange
FY	Financial year 1 July to 30 June
GHG	Greenhouse Gas
GROUP or TRANSURBAN GROUP	The group consisting of Transurban Holdings Limited (ABN 86 098 143 429), Transurban International Limited (ABN 90 121 746 825) and Transurban Infrastructure Management Limited (ABN 27 098 147 678) as responsible entity of the Transurban Holding Trust
GHG	Green house gas
GSP	Gross state product
GWA	Greater Washington Area meaning Northern Virginia, Washington DC, areas of Maryland and the surrounding metropolitan area
HSE	Health, Safety and Environment
LCT	Lane Cove Tunnel
LCV	Light Commercial Vehicle
LINKT	Transurban's retail tolling brand
M2	Hills M2
M4	M4 Motorway



# Glossary

TERM	DEFINITION
M4-M8	M4-M8 link
M5 WEST	M5 West motorway
M7	Westlink M7
M8	M8 (previously the New M5)
M&A	Mergers and acquisitions
NA	North America
NCX	NorthConnex
NEXT	Project NEXT – 495 Express Lanes Northern Extension
NOK	Norwegian Krone
NPAT and NPBT	Net Profit After Tax and Net Profit Before Tax
NSW	New South Wales, Australia
Pop.	Population
PP	Private Placement
PPP	Public Private Partnership
QLD	Queensland, Australia
TfNSW	Transport for New South Wales is the government agency responsible for transport
	infrastructure and transport services in New South Wales. Roads and Maritime Services
	(RMS) was dissolved in December 2019 with all functions transferring to TfNSW
TOLL REVENUE	Toll revenue includes revenue from customers, specifically tolls, service and fee revenue
UNDERLYING EBITDA	EBITDA excluding significant items
US/USA	United States of America
VA	Virginia, United States of America
WCX	WestConnex
WGF	West Gate Freeway

